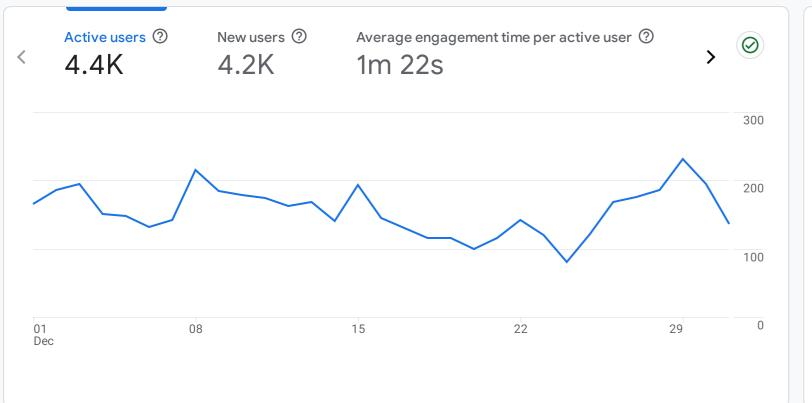
### Gamos Gude Analytics GamosGuideEu - GA4

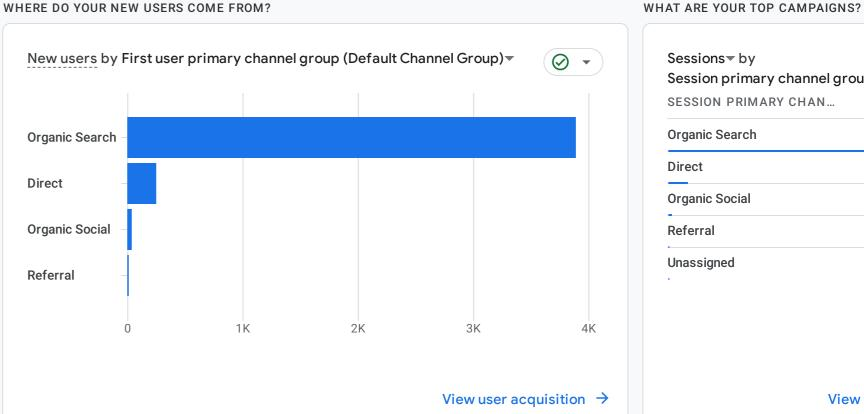
#### All Users Add comparison +

Active users by Country

# Reports snapshot

.

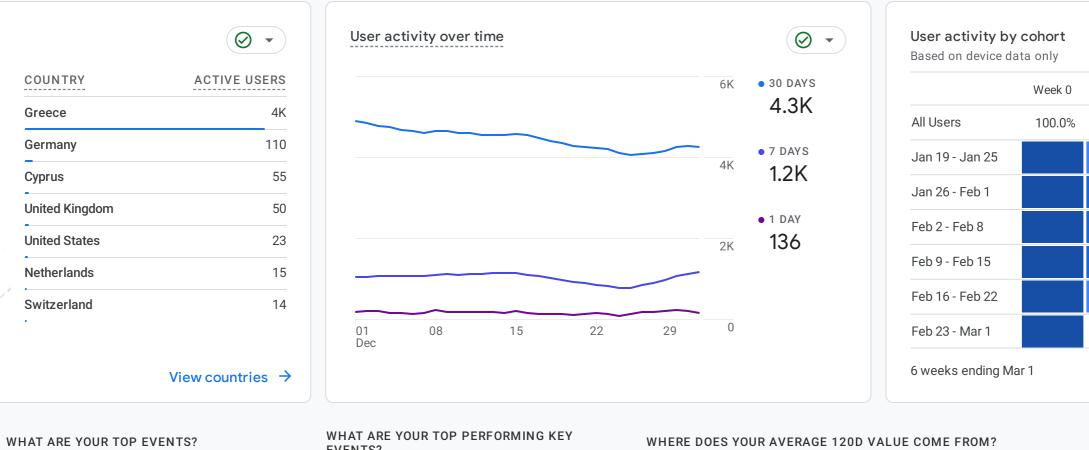




Average 120d value by

Sessions - by	⊘ -
Session primary channe	l group▼
SESSION PRIMARY CHAN	SESSIONS
Organic Search	5.2K
Direct	316
Organic Social	49
Referral	22
Unassigned	9
	View traffic acquisition $\rightarrow$

# HOW ARE ACTIVE USERS TRENDING?



**7** ⊘

# HOW WELL DO YOU RETAIN YOUR USERS?

	Week 0	Week 1	Week 2	Week 3	Week 4	Week 5
All Users	100.0%	3.6%	1.7%	1.1%	0.6%	0.6%
Jan 19 - Jan 25						
Jan 26 - Feb 1						
Feb 2 - Feb 8						
Feb 9 - Feb 15						
Feb 16 - Feb 22						
Feb 23 - Mar 1						

WHICH PAGES AND SCREENS GET THE MOST VIEWS?

Views by Page title and screen class

Event count by Event name

•

Ø •

EVENTS?

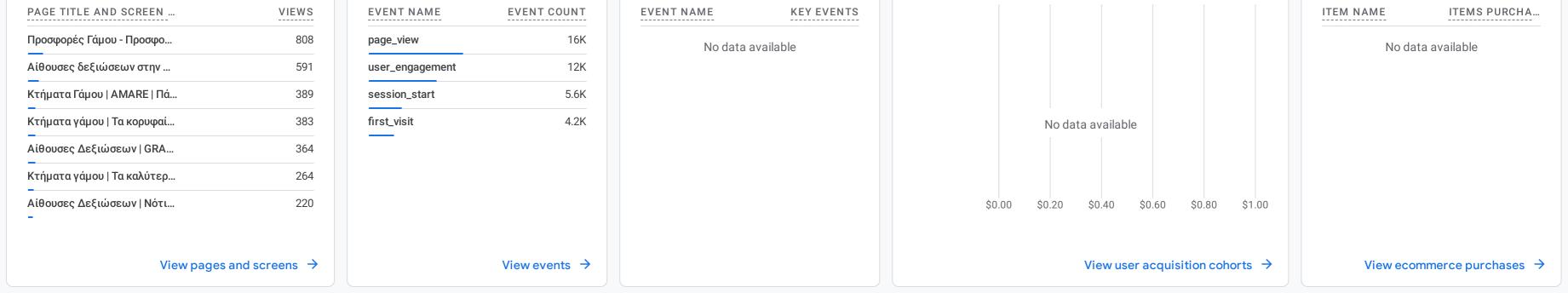
Key events by Event name

WHAT ARE YOUR TOP SELLING PRODUCTS?



Items purchased by

•



## HOW DOES ACTIVITY ON YOUR PLATFORMS COMPARE?

